

# **CITRIX**°


1Y0-241 Deploy and Manage Citrix ADC with Traffic Management

Exam Preparation Guide 3.0

September 28, 2021

#### Disclaimer

This exam preparation guide is designed to provide candidates with necessary information about the 1Y0-241 exam, including study resources and ways to interpret the exam objectives to better enable candidates to assess the types of questions that may be asked during the exam. Please be aware that the content of this guide in no way ensures a passing score on the certification exam.



# **CITRIX**®

# **Table of Contents**

### **Exam Overview**

Number of Items	4
Passing Score	4
<u>Time Limit</u>	4
<u>Intended Audience</u>	4
Registration and Administration	4
Retake Policies	5

## **Preparing for the Exam**

Recommended Knowledge and Skills	6
Recommended Product Experience	7
Recommended Training	7
<u>Unauthorized Preparation Materials</u>	7
Section Titles and Weights	8
Interpretation of Objectives	9
Sections, Objectives and References	10
Appendix: Practice	22

### **Contributors & Marks**

Prep Guide Author	2
Subject Matter Experts (SMEs)	2
<u>Notice</u>	2
Marks	2

### **Exam Overview**

#### **Number of Items**

The 1Y0-241 exam is a 64-question exam written in English. Some of the items on this exam will not be scored and thus will not affect your final result in any way. The unscored items are included in this exam solely for research purposes.

#### **Passing Score**

The passing score for this exam is 61%.

#### **Time Limit**

Type of Candidate	Time Limits*	Notes
Native English speakers	90 minutes	
Non-native English speakers that take the exam in countries where English is a foreign language	90 minutes +30 minutes (time extension)	Time extension granted automatically
Non-native English speakers that take the exam in countries where English is NOT a foreign language	90 minutes +30 minutes (time extension)	Must request time extension from Citrix. Submit your request here: Time Extension Request

The total time limit for this exam is 125 minutes. The total seat time is 90 + 35 minutes. The total seat time includes times allotted for the NDA and surveys.

#### **Intended Audience**

The 1Y0-241 exam was developed to measure the minimum knowledge and skills required to implement Citrix ADC 13 solutions. Passing this exam means a candidate demonstrated the minimum requisite knowledge and skills required of Citrix networking professionals who can install, configure and/or operate Citrix ADC 13 in enterprise environments. The tasks tested in this exam will represent those skills, which are deemed most important, based on high criticality ratings, to perform the job of networking and traffic optimization with Citrix ADC.

#### **Primary Audience:**

- Network Administrators
- **Network Engineers**
- Citrix Administrators
- **Operations Engineer**
- Systems Engineers /Systems Administrators
- Cloud Administrators/Engineers

#### **Registration and Administration**

This exam is administered at Pearson VUE testing centers worldwide. To learn more about the rules and process of taking an exam, please visit https://www.citrix.com/training-and-certifications.html


Worldwide, visit the Pearson VUE website (http://www.pearsonvue.com/citrix) to locate a testing center in your area and register for an exam OR to take exam from Home or Office (Online remote proctoring). You may also register in person at any Pearson VUE testing center. If you reside in the United States or Canada, you may also register by calling 1-800-931-4084.

### **Retake Policy**

Candidates must wait 24 hours from their original appointment time before they can register to retake an exam. After a second attempt, and any attempt thereafter, the candidate must wait 14 calendar days to retake the exam.

Breach of this policy can result in sanctions up to and including a ban from taking Citrix exams and/or decertification.

For more information about our policies, including the Citrix Exam Retake Policy and the Candidate Conduct Policy, please visit <a href="https://www.citrix.com/training-and-certifications.html">https://www.citrix.com/training-and-certifications.html</a>



# Prepping for the Exam

#### **Recommended Knowledge and Skills**

Candidates should have knowledge of the following prior to taking this exam:

- Basic Networking
- o Windows and Linux Server administration
- o TCP/IP, HTTP protocols and the OSI model
- Server load balancing and content switching concepts
- Web server software
- o DNS, SSL and compression concepts
- o Network security threats and site protection concepts

#### **Recommended Product Experience**

We recommend that candidates have about six months of experience with the following topics in a Citrix ADC 13 solution:

- Getting Started with Citrix ADC
- Basic Networking
- Citrix ADC Platforms
- High Availability
- Load Balancing
- o SSL Offload
- o Securing the Citrix ADC
- Troubleshooting Citrix ADC
- Default Policies
- o Rewrite, Responder, and URL Transform
- Content Switching
- o Traffic Optimization
- Global Server Load Balancing

#### **Recommended Training**

Citrix Education recommends that candidates have hands-on experience with Citrix ADC and above, prior to taking this exam. One of the best ways to do this is by taking a formal Citrix training course. The following course provides training on Citrix ADC 13 Essentials and Citrix ADC Traffic Management solutions.

CNS 225 Deploy and Manage Citrix ADC 13.x with Traffic Management

As with all Citrix exams, it is recommended that candidates get hands-on experience by working directly with products covered on the exam.


#### **Unauthorized Preparation Materials**

Citrix Education monitors exam results to ensure that candidates are not using unauthorized materials to prepare for exams. If it is determined that a candidate used unauthorized materials to prepare for an exam, the candidate's score will be invalidated and his or her certification will be revoked.

When looking for materials in addition to authorized Citrix training to prepare for certification, Citrix Education recommends that you visit <a href="http://www.certguard.com">http://www.certguard.com</a> to ensure that a site is indeed legitimate. This site flags websites that are acting as brain dumps, which have unauthorized materials.

#### **Section Titles and Weights**

Section	Weight
Section 1: Getting Started	6%
Section 2: Basic Networking	8%
Section 3: Citrix ADC Platforms	5%
Section 4: High Availability	6%
Section 5: Load Balancing	8%
Section 6: SSL Offload	9%
Section 7: Securing the Citric ADC	8%
Section 8: Troubleshooting	9%
Section 9: Default Policies	11%
Section 10: Rewrite, Responder, and URL Transform	11%
Section 11: Content Switching	5%
Section 12: Optimization	3%
Section 13: Global Server Load Balancing	11%
TOTAL	100%



The section weights included in this guide are intended to help you in understanding how much of the exam is devoted to the topics listed. In fact, the percentages directly map to the number of questions on the exam. For example, if an exam has 60 questions, and Section 1 is weighted at 50%, then 30 of the questions on the exam will relate to Section 1 (60\*50% = 30).

Please be warned that section weights are NOT used to calculate your score. Scoring is far more complicated as exam questions may be given different weights based on their overall importance. Because some questions may have different point values assigned to them, section weights and exam scores do not always have a one-to-one correlation.

For more information on how scoring works in Citrix exams read the blog <u>The Scoring</u> <u>Secrets for Citrix Exams - Divulged</u>.

#### **Interpretation of Objectives**

Candidates should refer to the objectives and examples listed in this guide in order to determine which topics will be on the exam, as well as examples of the topics that could be tested.

For example, if the objective reads "Configure monitors" and one of the examples reads, "determine when to use which type of monitor," exam-takers could expect to see:

- A question that requires determining which type of monitor to configure...
  - o Which type of monitor should a Citrix Administrator configure...
- ...based on given requirement(s)
  - o ...to validate that a specific text string is returned in a web server response?

Note: The examples listed in the "Sections, Objectives, Examples and References" section of this guide do NOT encompass all potential topics that could be tested. The examples are only provided as guidance.

The objectives and examples for this exam were developed by Exam Project Managers and Subject Matter Experts (SMEs) based on identified tasks that related to installing, configuring and/or operating NetScaler 12 in enterprise environments.

The number of guestions written for each objective relates directly to the importance of that objective and is proportional to how frequently that task is performed.

### Sections, Objectives and References

- Citrix Product Documentation: <a href="http://docs.citrix.com">http://docs.citrix.com</a>
- Citrix Support: <a href="http://www.citrix.com/support">http://www.citrix.com/support</a> Citrix Blogs: <a href="http://blogs.citrix.com/">http://blogs.citrix.com/</a>

Objective Number	Objective	References
	Section	on 1: Getting Started
1.01	Understand the Citrix ADC architecture and functionality.	CNS-225 Deploy and Manage Citrix ADC 13.x with Traffic Management (Module 1 and 2)
		https://www.citrix.com/blogs/2012/03/08/connection-multiplexing-in-netscaler/
		https://citrixexams.sharefile.com/d-s7c80ef168bbd4715a9f55277934c9a53
1.02	Identify Citrix ADC hardware and its components.	CNS-225 Deploy and Manage Citrix ADC 13.x with Traffic Management (Module 1 and 3)
		https://citrixexams.sharefile.com/d-s6af2ea5549cc43519150084118068675
		https://citrixexams.sharefile.com/d-s21095afcf41c4d3ab3b011cb74bbf0b0
		https://citrixexams.sharefile.com/d-s18309a85be234f458af7b34679289a04
1.03	Determine the deployment and licensing options for a given environment.	CNS-225 Deploy and Manage Citrix ADC 13.x with Traffic Management (Module 1 and 2)
		https://www.citrix.com/blogs/2018/06/20/citrix-networking-a-licence-to-thrill/
1.04	Determine how to setup and configure Citrix ADC.	CNS-225 Deploy and Manage Citrix ADC 13.x with Traffic Management (Module 2)
		https://citrixexams.sharefile.com/d-s4eee189ab3a242bb9dcecff17102b551
		https://citrixexams.sharefile.com/d-s8442ff84a0d44e919a66211c1df84e52

Objective	Objective	References
		Section 2: Basic Networking
2.01	Determine which networking topology to use with Citrix ADC based on given requirements.	CNS-225 Deploy and Manage Citrix ADC 13.x with Traffic Management (Module 2)
		https://citrixexams.sharefile.com/d-sa894ccba654b473582479d1892bd078f
		https://citrixexams.sharefile.com/d-sf2936539e50441bbbe0c2b61416fd194
2.02	Determine which interfaces IP address types and VLANS to use during configuration of a given environment.	CNS-225 Deploy and Manage Citrix ADC 13.x with Traffic Management (Module 2)
		https://citrixexams.sharefile.com/d-s3e94fed0a8f34e7499c4cd87e6905956
		https://www.citrix.com/blogs/2018/07/23/separating-netscaler-management-and-data-traffic-for-disa-stigs
2.03	Identify which Citrix ADC routing and traffic-handling mode should be used for a given environment	CNS-225 Deploy and Manage Citrix ADC 13.x with Traffic Management (Module 2)
		https://citrixexams.sharefile.com/d-scd1b3eb61d3a4330827ee9d110d14439
		https://citrixexams.sharefile.com/d-s26cacbe8e6e84099b4a497e9e7514d65
2.04	Determine how to configure Access Control Lists based on given requirements.	CNS-225 Deploy and Manage Citrix ADC 13.x with Traffic Management (Module 2)
		https://citrixexams.sharefile.com/d-s900abfad58ef4447bf4f124f6cf6fded
		https://citrixexams.sharefile.com/d-sfcf9563791b14be8be56541f40d401cf

Objective Number	Objective	References
	Se	ection 3: Citrix ADC Platforms
3.01	Determine which hardware to use (Citrix ADC MPX, VPX, CPX, BLX or SDX) when given a use case.	CNS-225 Deploy and Manage Citrix ADC 13.x with Traffic Management (Module 3)  https://citrixexams.sharefile.com/d-s5e57daa50d6d42cba28ad5539430117e  https://citrixexams.sharefile.com/d-sd7179aaf41f3471aaa51a62767983edb
3.02	Identify the pieces of the multi-tenant structure for Citrix ADC SDX.	CNS-225 Deploy and Manage Citrix ADC 13.x with Traffic Management_ (Module 3)  https://citrixexams.sharefile.com/d-sdcb3c41cd20241b5997ec97e9fd5bc14  https://citrixexams.sharefile.com/d-s90fda052cfde4080b8854bba22fc7672
3.03	Determine the specific function of the SDX when given various SDX interface allocation scenarios	CNS-225 Deploy and Manage Citrix ADC 13.x with Traffic Management (Module 2 and 3)  https://citrixexams.sharefile.com/d-s483f7f8ae0d54e4eb295e37c41965971  https://citrixexams.sharefile.com/d-se3a7544a28e04b1cbb9ccfee594590e8  https://citrixexams.sharefile.com/d-s85b14f01197f4051b9d1ed4905ddfbb3  https://citrixexams.sharefile.com/d-s71fedd30e18e4432be58ec76b4fa01d5  Section 4: High Availability
		·
4.01	Understand how the high availability (HA) process works on Citrix ADC.	CNS-225 Deploy and Manage Citrix ADC 13.x with Traffic Management (Module 4)  https://citrixexams.sharefile.com/d-s17f68594a1a64e679d21f681454ee0ec  https://citrixexams.sharefile.com/d-s9bacee0ad3d547e1ba4d2f945e2c37ce  https://citrixexams.sharefile.com/d-s636a6edee0fe47808a9d4b1cf2fbc07b  https://citrixexams.sharefile.com/d-s2511ec44bc234c0daff058b5028125e1

Objective Number	Objective	References
4.02	Determine the appropriate Citrix ADC high availability configuration options, including advanced settings, given a description of an environment.	CNS-225 Deploy and Manage Citrix ADC 13.x with Traffic Management (Module 4)  https://citrixexams.sharefile.com/d-s2ea9c13d9b6a4b41a0b0df7a3941d6fc  https://citrixexams.sharefile.com/d-s3b564cd5fed14d68bc554d459c1203d4
4.03	Determine which method should be used to manage a Citrix ADC high availability configuration given a scenario.	CNS-225 Deploy and Manage Citrix ADC 13.x with Traffic Management (Module 4)  https://citrixexams.sharefile.com/d-s364fdc30463447048a24a240dd742993  https://citrixexams.sharefile.com/d-sd2191f7f580048bc9c1c7ff920658bb5
4.04	Determine how to resolve common high availability issues.	CNS-225 Deploy and Manage Citrix ADC 13.x with Traffic Management (Module 4)  https://citrixexams.sharefile.com/d-s5280041129db48c9baba7750a3bb9b38  https://citrixexams.sharefile.com/d-se389ebe2ad864dd99bfebe77cdd2cdd0  https://citrixexams.sharefile.com/d-sc6dfa508aa4e4dd8971b046b019f4706

Objective Number	Objective	References
	Sectio	on 5: Load Balancing
5.01	Identify the Citrix ADC load-balancing role of entities.	CNS-225 Deploy and Manage Citrix ADC 13.x with Traffic Management (Module 5)
		https://citrixexams.sharefile.com/d-s835c7e6e2ebb4023b133607461352d21  https://citrixexams.sharefile.com/d-s375422a9766b4ad8a2a4e292eeccc3bf
5.02	Determine when to use the different load-balancing and monitoring options available on the Citrix ADC.	CNS-225 Deploy and Manage Citrix ADC 13.x with Traffic Management (Module 5)  https://citrixexams.sharefile.com/d-s9edc500585184144b7b952f67c0f0288  https://citrixexams.sharefile.com/d-s6a1f42cd4bde44ebaa8637d2c451e4fd  https://citrixexams.sharefile.com/d-s7cdca50f9904431db97f53f79d86a188
5.03	Determine how to customize monitoring and service options based on a scenario.	https://citrixexams.sharefile.com/d-s4d654e8838b94b7484f3e95f0cf36c67  CNS-225 Deploy and Manage Citrix ADC 13.x with Traffic Management (Module 5)
		https://citrixexams.sharefile.com/d-s9ce8d4b95cf4441d9f83e9efb34efd8e  https://citrixexams.sharefile.com/d-sb7495a73ce754595b24487207676f241  https://citrixexams.sharefile.com/d-s283354ce8e0b41eab5a0dba45ad1583c

Objective Number	Objective	References
5.04	Determine which method to use to protect and troubleshoot a Citrix ADC load-balancing configuration based on a given scenario.	CNS-225 Deploy and Manage Citrix ADC 13.x with Traffic Management (Module 5)  https://citrixexams.sharefile.com/d-s357181232e134fa688b0fb2ef378c552
	Sec	ction 6: SSL Offload
6.01	Determine the process and requirement for creating and uploading SSL Certificates.	CNS-225 Deploy and Manage Citrix ADC 13.x with Traffic Management (Module 6)  https://citrixexams.sharefile.com/d-s371116adc9f24403acf6e9af9f34ad6d  https://citrixexams.sharefile.com/d-sd8aa32f8bbe8421a93ba0f5712e9688f
6.02	Determine how to create SSL virtual servers.	CNS-225 Deploy and Manage Citrix ADC 13.x with Traffic Management (Module 6)  https://citrixexams.sharefile.com/d-se60a5cc4ccf9449192f0e5e0168d08f1  https://citrixexams.sharefile.com/d-sdc225cabd249431fb83883da047a4c9d  https://citrixexams.sharefile.com/d-sb72af6bd465d43d3be0af0100e4f4085
6.03	Determine which SSL deployment to use for a given environment.	CNS-225 Deploy and Manage Citrix ADC 13.x with Traffic Management (Module 6)  https://citrixexams.sharefile.com/d-sdf829ca3e9614f08944cdeaeb7031bec  https://citrixexams.sharefile.com/d-s49298ba46a844c2c82da87de7e762304
6.04	Determine which Citrix ADC configuration settings can prevent a given SSL Exploit.	CNS-225 Deploy and Manage Citrix ADC 13.x with Traffic Management (Module 6)  https://citrixexams.sharefile.com/d-s5085a23c48f042ee91f9b1f87a8418d6  https://citrixexams.sharefile.com/d-s3181504eb1c34b50a38508fa5e431e49

Objective Number	Objective	References
	Section 7: S	Securing the Citrix ADC
7.01	Determine how to utilize authentication, authorization, and auditing.	CNS-225 Deploy and Manage Citrix ADC 13.x with Traffic Management (Module 7)
		https://citrixexams.sharefile.com/d-sbacae80d66034156aeb425d5caba7938
		https://citrixexams.sharefile.com/d-sf0f27004a8354560ba61c7c0f3984134
		https://citrixexams.sharefile.com/d-s2c25fd721bc54d0db3a0868515e168b7
7.02	Determine how to configure authentication and authorization on Citrix ADC.	CNS-225 Deploy and Manage Citrix ADC 13.x with Traffic Management (Module 7)
		https://citrixexams.sharefile.com/d-s6f3bb430e31a4d268f8f88f265676dbd
		https://citrixexams.sharefile.com/d-s666c611de7be4c84b04e330b32e211f4
		https://citrixexams.sharefile.com/d-se32a5e4f5dbe4966892c54761ff3b683
7.03	Determine the components and steps required to secure a Citrix ADC configuration.	CNS-225 Deploy and Manage Citrix ADC 13.x with Traffic Management (Module 7)
		https://citrixexams.sharefile.com/d-sfd0bf800800e4f2f8b10d709359c8849
		https://www.citrix.com/blogs/2014/04/09/activeactive-gslb-for-xendesktop-a-practical-approach-part-1/
		https://www.citrix.com/blogs/2013/09/19/hdx-insight-integration-with-director/
		https://citrixexams.sharefile.com/d-s67fbc92a7fbc4e10b641af062ffa972f
7.04	Determine how to utilize admin partitions in a given scenario.	CNS-225 Deploy and Manage Citrix ADC 13.x with Traffic Management (Module 7)
		https://citrixexams.sharefile.com/d-s234c6271fe3841479a342d5fd0007322

Objective Number	Objective	References			
	Section 8: Troubleshooting				
8.01	Determine how to resolve Citrix ADC log issues.	CNS-225 Deploy and Manage Citrix ADC 13.x with Traffic Management (Module 8)			
		https://citrixexams.sharefile.com/d-s75714287e989419f87c00442fffc54f3			
		https://citrixexams.sharefile.com/d-sfc05b55795a44c79a137729ae9bef6a0			
0.02	Determine how to monitor the Citrix ADC environment with Simple Network Management Protocol data.	CNS-225 Deploy and Manage Citrix ADC 13.x with Traffic Management (Module 8)			
8.02		https://citrixexams.sharefile.com/d-s1451fd75331e4a7fa91d16ea6220d9d1			
		https://citrixexams.sharefile.com/d-sa1a98e6baea448faa8ef1ac21126e5ea			
8.03	Determine how to use AppFlow and Citrix Application Delivery Management features to troubleshoot an issue within Citrix ADC.	CNS-225 Deploy and Manage Citrix ADC 13.x with Traffic Management (Module 8)			
		https://citrixexams.sharefile.com/d-s47c8c9fcf81b471a815171cfdd1863a1			
		https://citrixexams.sharefile.com/d-sc1fd08309c484b19b4ba756b8c33783c			
8.04	Determine how to use the Citrix Application Delivery Management to troubleshoot a given issue.	CNS-225 Deploy and Manage Citrix ADC 13.x with Traffic Management (Module 8)			
		https://citrixexams.sharefile.com/d-sb8203703c53d4de89597785d111528d5			
		https://citrixexams.sharefile.com/d-s5cad7a084acf4af9b8ff0470b4ad4cc0			
		https://citrixexams.sharefile.com/d-s3784a52e2b174aed8d84a5c4443b3f87			
	Determine which Citrix ADC troubleshooting tool to use to identify a given issue in				
8.05	an environment.	CNS-225 Deploy and Manage Citrix ADC 13.x with Traffic Management (Module 8)			
		https://citrixexams.sharefile.com/d-s039d6bf5394e493f849a52b645fb7b7e			

Objective Number	Objective	References			
	Section 9: Default Policies				
9.01	Determine how to configure Citrix ADC advanced policy expressions.	CNS-225 Deploy and Manage Citrix ADC 13.x with Traffic Management (Module 9)  https://citrixexams.sharefile.com/d-sa1de1d6a63254a6bb84842ef40419265			
9.02	Determine how to configure actions in policy expression evaluation.	CNS-225 Deploy and Manage Citrix ADC 13.x with Traffic Management (Module 9)  https://citrixexams.sharefile.com/d-s81c9c7ee744c405ebc2153cc11969ce4			
9.03	Determine which key attributes need to be included in policy binding based on given information.	CNS-225 Deploy and Manage Citrix ADC 13.x with Traffic Management (Module 9)  https://citrixexams.sharefile.com/d-s43a6f8d310964736955a89471a0f710e			
9.04	Determine how to create default policies with AppExpert.	CNS-225 Deploy and Manage Citrix ADC 13.x with Traffic Management (Module 9)  https://citrixexams.sharefile.com/d-sdec2beeea2224eb1a44bdce9465e8bba  https://citrixexams.sharefile.com/d-s716a53b23dd84578ac5ab097d46efde1  https://citrixexams.sharefile.com/d-s79714b3b2e704ace8288a0a1c372f5a2			
9.05	Determine how to use HTTP callouts and rate limiting in a given environment.	CNS-225 Deploy and Manage Citrix ADC 13.x with Traffic Management (Module 9)  https://citrixexams.sharefile.com/d-sf85b78569faf49ba99cd63d2dcb2415f			

Objectiv	Objective	References			
e Number					
	Section 10: Rewrite, Responder, and URL Transform				
10.01	Determine how to utilize the rewrite feature for a given environment.	CNS-225 Deploy and Manage Citrix ADC 13.x with Traffic Management (Module 10)			
		https://citrixexams.sharefile.com/d-sc79d4150282645e295af732a14da4bc4			
		https://citrixexams.sharefile.com/d-s10e9b182f7574db48c838c5790c15dca			
10.02	Determine how to utilize responder policies for a given environment.	CNS-225 Deploy and Manage Citrix ADC 13.x with Traffic Management (Module 10)			
		https://citrixexams.sharefile.com/d-s9126a55a5a8f4df385abbafa7f8b6961			
		https://citrixexams.sharefile.com/d-sbbb1e7b780e4485f98963fc820e6f4e7			
10.03	Determine how to use URL transformation in a given environment.	CNS-225 Deploy and Manage Citrix ADC 13.x with Traffic Management (Module 10)			
		https://citrixexams.sharefile.com/d-s66acb84875684f57b63e529a5073c4ed			
		https://citrixexams.sharefile.com/d-s6ac80b44ed8147eaba977a056e0092ce			
10.04	Determine how to utilize pattern and data sets within a given environment.	CNS-225 Deploy and Manage Citrix ADC 13.x with Traffic Management (Module 10)			
		https://citrixexams.sharefile.com/d-s3453716f158a466cbf098ed15ff69d09			
	Section 11: Content Switching				
11.01	Determine how to utilize Content Switching components.	CNS-225 Deploy and Manage Citrix ADC 13.x with Traffic Management (Module 11)			
		https://citrixexams.sharefile.com/d-s45c9bbee9fde4dd88dd5cf35d2be8526			
		https://citrixexams.sharefile.com/d-s0e815283c0c44d0aaad3e8dd38ebe3b4			

Objective Number	Objective	References			
11.02	Determine how to use Content Switching policies in a given environment.	CNS-225 Deploy and Manage Citrix ADC 13.x with Traffic Management (Module 11)			
		https://citrixexams.sharefile.com/d-s1bef963486e8463083875b24d8a0a996			
		https://citrixexams.sharefile.com/d-s31d649d0db584e7f9e4d6f24d0b10c29			
11.03	Determine how rule precedence affects policies.	CNS-225 Deploy and Manage Citrix ADC 13.x with Traffic Management (Module 11)			
		https://citrixexams.sharefile.com/d-sbaf8a5b9b99240b5b96f4a6b55f89896			
		https://citrixexams.sharefile.com/d-sc50ee213f3204c748259cc60350cba86			
	Section 12: Optimization				
12.01	Determine how to implement traffic compression in a Citrix ADC environment.	CNS-225 Deploy and Manage Citrix ADC 13.x with Traffic Management (Module 12)			
		https://citrixexams.sharefile.com/d-sfa0e7390e7a94ed29104f1a9e30c8146			
		https://citrixexams.sharefile.com/d-s15a02ada65794868ba111713a9928004			
12.02	Determine how to configure front end optimization to render the web browser more efficient.	CNS-225 Deploy and Manage Citrix ADC 13.x with Traffic Management (Module 12)			
		https://citrixexams.sharefile.com/d-sd06a4ca1f9984fc19aa3dcc463bc46c5			
		https://citrixexams.sharefile.com/d-se8584a1f1d514ece83e9ecb83bb7cb0c			

Objective Number	Objective	References			
	Section 13: Global Server Load Balancing				
13.01	Determine how to deploy Domain Name System (DNS) to support GSLB in a given environment.	CNS-225 Deploy and Manage Citrix ADC 13.x with Traffic Management (Module 13)  https://citrixexams.sharefile.com/d-s310d5ca31aab4acc90c2762258d06cba			
13.02	Determine how to Implement GSLB in a Citrix ADC environment.	CNS-225 Deploy and Manage Citrix ADC 13.x with Traffic Management (Module 13)  https://citrixexams.sharefile.com/d-sfce132297b594f02a12c576864855fc8			
13.03	Determine how to utilize Content Switching to implement GSLB.	CNS-225 Deploy and Manage Citrix ADC 13.x with Traffic Management (Module 13)  https://citrixexams.sharefile.com/d-s789f195d77bf4aafba73724978643cfc  https://citrixexams.sharefile.com/d-s18d22f4efd634f8e9bae1f4a338deb96			
13.04	Determine how to use GSLB metric exchange protocol.	CNS-225 Deploy and Manage Citrix ADC 13.x with Traffic Management (Module 13)  https://citrixexams.sharefile.com/d-s03b9ff0f1f2344bb8d44d716e45c12ee			
13.05	Determine how to customize a GSLB configuration based on the needs of an environment.	CNS-225 Deploy and Manage Citrix ADC 13.x with Traffic Management (Module 13)  https://citrixexams.sharefile.com/d-s432c09169297410a81fe1e7306842ed6  https://citrixexams.sharefile.com/d-s15447743504d46468f1b397afc7e0754  https://citrixexams.sharefile.com/d-s8f5c196c0b33420eadfbfe2173ca91e2			

# **Appendix: Practice**

#### Introduction

Exam-takers should refer to the objectives listed in the "Sections, Objectives, Examples and References" section of this guide in order to determine which topics will be on the exam and examples of topics for each objective.

For example, if the objective reads, "Troubleshoot high availability" and one of the examples reads, "determine how to resolve a given issue", exam-takers could expect to see:

#### A scenario describing an issue with high availability -

**Scenario:** A Citrix Administrator is attempting to configure high availability for a Citrix ADC MPX pair. Each Citrix ADC appliance resides in a different subnet. The administrator noticed that network connectivity between the appliances was lost once the high availability pair was established.

A question that requires determining how to resolve the given issue - What must the administrator enable to correct this issue?

The objectives for this exam were developed by Exam Project Managers and Subject matter experts based on identified tasks that relate to installing, configuring and/or operating Citrix ADC 12 in enterprise environments.

#### **Sample Question 1**

When dynamic proximity is implemented in a global server load balancing (GSLB) configuration, the round-trip time (RTT) between the \_\_\_\_\_\_ and \_\_\_\_\_ is measured to make the load decision. (Choose the correct option to complete the sentence.)

- A. Local DNS of the client; each of the GSLB services
- B. IP address of the client; each of the GSLB services
- C. Local DNS of the client; each of the GSLB sites
- D. IP address of the client; each of the GSLB sites

Answer: C

Objective: Determine how to Implement GSLB in a Citrix environment

Source: CNS-225 Course, Module-13

# **Appendix: Practice**

#### **Sample Question 2**

Which two Content-Switching policy can a Citrix Administrator use to verify if a URL used by a client contains the word "sports"? (Choose two.)

A. add cs policy CS Pol 1 -url "/sports/\*"

B. add cs policy CS Pol 1 -rule HTTP.REQ.IS VALID

C. add cs policy CS\_Pol\_1 -rule "HTTP.REQ.URL.CONTAINS(\"/sports/\*\")"

D. add cs policy CS\_Pol\_1 -rule "HTTP.REQ.URL.CONTAINS\_ANY("sports")"]

Answer: AC

Objective: Determine how to use Content Switching policies in a given environment.

Source: Citrix Docs

http://docs.citrix.com/en-us/netscaler/12/content-switching/basic-configuration.html and CNS-225 Course, Module 2

#### **Sample Question 3**

A Citrix Administrator needs to grant read-only access to a select set of Citrix ADC features. Corporate password security schema must be supported.

Which four steps must the administrator take to complete this task? (Choose four.)

- A. Create an Authentication LDAP server.
- B Create a Custom Command Policy.
- C. Create an Authentication Policy for LDAP authentication.
- D. Create local system accounts that correspond to Help Desk User Objects in Active Directory.
- E. Configure system groups that correspond to the Groups in Active Directory.
- F. Configure admin partitions.
- G. Bind the built-in read-only command policy to required users/groups.

Answer: ABCE

Objective: Determine the components and steps required to secure a Citrix ADC configuration.

Source: CNS-225 Course, Lab Guide

# **Appendix: Practice**

#### **Sample Question 4**

A Citrix Administrator has installed the compression feature on the web servers. The administrator configured the Citrix ADC appliance to remove the 'Accept Encoding' header from all HTTP client requests to offload the compression on the Citrix ADC. However, the administrator observed that data is NOT being compressed by the Citrix ADC, even though the Accept-Encoding header is being removed from all the requests.

What could be the cause of this issue?

- A. Servercmp is disabled on the Citrix ADC.
- B. The Compression Policy needs to be reconfigured.
- C. The rewrite policy is bound at an incorrect bind point
- D. The servers are automatically compressing all responses.

Answer: D

Objective: Determine how to implement traffic compression in a Citrix ADC environment

Source: Citrix Docs

http://docs.citrix.com/en-us/netscaler/12/optimization/http-compression.html

## **Contributors & Marks**

#### **Author**

Premkumar Mekara

#### **Subject Matter Experts**

Abdullah Abdullah Andres Chavarria Anton Van Pelt

Arnd Kagelmacher

**Chris Rogers** 

Diego Francés Martínez

Eltjo Van Gulik

Jo Harder

Karthik Mundaje

**Mads Petersen** 

Manny Benitez

Matthew.R. Jones

Mehdi Hamid

Parveen Kumar

Paul Blitz

Richard Faulkner

**Rick Bloss** 

Salem Kebede

Samuel Legrand

Val Bonchev

#### **Notice**

Citrix® Systems, Inc. (Citrix) makes no representations or warranties with respect to the content or use of this publication. Citrix specifically disclaims any expressed or implied warranties, merchantability, or fitness for any particular purpose. Citrix reserves the right to make any changes in specifications and other information contained in this publication without prior notice and without obligation to notify any person or entity of such revisions or changes.

© Copyright 2021 Citrix Systems, Inc.

All Rights Reserved. No part of this publication may be reproduced or transmitted in any form or by any means, electronic or mechanical, including photocopying, recording, or information storage and retrieval systems, for any purpose other than the purchaser's personal use, without express written permission of:

Citrix Systems, Inc. 851 W. Cypress Creek Road Ft. Lauderdale, FL 33309 http://www.citrix.com

#### Marks

The following marks are service marks, trademarks, or registered trademarks of their respective owners in the United States or other countries:

Mark	Owner
Citrix®, Endpoint Management®, Citrix ADC®, NetScaler®, EdgeSight®, ICA®, XenMobile®, App-DNA® and Unidesk® are registered trademarks and Virtual Desktops™, Virtual Apps™, Citrix Hypervisor™, Citrix Provisioning™, XenApp™, Citrix Gateway™, Citrix SD-WAN™, Citrix Presentation Server™, Citrix Provisioning Services™, Citrix Cloud™, Citrix Password Manager™, Citrix Streaming Server™, Citrix Workflow Studio™, XenServer™, XenCenter™, XenMotion™, NetScaler Gateway™, NetScaler SD-WAN™, StoreFront™, XenDesktop™, HDX™, Citrix Receiver™, HDX Insight™, NetScaler App Delivery Controller™ / NetScaler ADC™, NetScaler MAS™, NetScaler MPX™, NetScaler SDX™, NetScaler VPX™, TriScale Clustering™	Citrix Systems, Inc.
Active Directory®, Microsoft®, SQL Server®, SQL Express™, Windows®, Windows Server®, Windows Server 2008™, Windows Server 2008 R2™, Windows Server 2012™, Windows Server 2012 R2™, Windows 7™, Windows 8™, Windows 10™	Microsoft Corporation